

## Mississippi Timber Price Report

3<sup>rd</sup> Quarter 2021

October 7, 2021



The Mississippi Timber Price Report provides a picture of timber market activity showing regional and statewide stumpage prices for common forest products. This report should only be used as a guide to help individuals monitor timber market trends. The average price should not be applied as fair market value for a specific timber sale because many variables influence actual prices each landowner will receive. This report and historical timber prices are available by contacting your local county Extension office or at www.extension.msstate.edu/forestry/forest-economics/timber-prices.

**How are prices obtained?** This report used data from 79 timber sales conducted and reported across Mississippi during 3<sup>rd</sup> quarter 2021. Reporters include forest product companies, logging contractors, consulting foresters, landowners, and other natural resource professionals.

Are you interested in becoming a cooperative price reporter or do you want more information about the Mississippi Timber Price Report? Please contact Marc Measells at <a href="mailto:mkm2@msstate.edu">mkm2@msstate.edu</a> or at 662-325-3550 for more information.

## **Price Trends**

Mississippi saw above normal rainfall during the quarter, leading to price increases for many areas. Landowners with land that could be harvested during the wet weather benefited. The 3<sup>rd</sup> quarter statewide stumpage prices for pine products are in Table 1 and hardwood products are in Table 2. Figures reflect 10-year statewide average price trends.

Compared to the 2<sup>nd</sup> quarter, statewide average prices changed (-2.8% to 27.9%) during the 3<sup>rd</sup> quarter with pine poles and oak sawtimber prices declining. Prices varied for some product classes across regions. Prices for dimensional lumber peaked in May with steady declines through mid-August. However, our abundant oversupply of standing timber continues to be the main contributor to our depressed stumpage prices. The good news, mills are making progress on the announced expansions and new mill construction. Many will begin production during 4Q 2021 and into next year. This added production capacity will benefit many landowners within the procurement radius of those mills.

Housing starts peaked in December 2020 and have fluctuated since. New housing permits declined because of record lumber prices. The unemployment rate has continued declining. As unemployment rates and the overall economy continue to improve, timber markets should recover. Most economic forecasters still expect the recovery to continue well into 2022. Prices during the 4<sup>th</sup> quarter should see slight increases due to wetter weather and as these new mill expansions and openings start accepting wood deliveries. Keep in mind, even though new mills and mill expansion will put more demand on our standing trees, Mississippi still has an overabundant supply of standing timber which will keep prices from increasing dramatically.

Table 1: Mississippi 3<sup>rd</sup> quarter 2021 pine stumpage prices (\$/ton)\*\*.

		Pine	Pine	Pine	Pine	Pine	Pine	Pine
Region		Poles	Sawtimber	Plylogs	Chip-n-Saw	T-wood	Pulpwood	Topwood
NW	Low	IND	\$16.00	\$12.00	\$8.00	IND	\$0.25	\$0.25
	Avg.	IND	\$20.73	\$16.07	\$10.34	IND	\$1.84	\$0.63
	High	IND	\$26.00	\$18.00	\$14.00	IND	\$3.00	\$1.00
NE	Low	IND	\$13.00	\$16.00	\$7.00	IND	\$1.00	\$0.50
	Avg.	IND	\$21.36	\$17.00	\$11.16	IND	\$3.13	\$2.38
	High	IND	\$35.00	\$18.00	\$15.00	IND	\$5.00	\$5.00
SW	Low	IND	\$16.00	\$18.00	\$10.00	IND	\$2.00	\$0.50
	Avg.	IND	\$25.19	\$20.33	\$14.17	IND	\$4.66	\$1.58
	High	IND	\$35.00	\$23.00	\$18.50	IND	\$8.00	\$5.00
SE	Low	\$18.00	\$10.97	\$15.00	\$10.00	IND	\$1.34	\$2.00
	Avg.	\$37.50	\$24.57	\$21.50	\$12.51	IND	\$4.86	\$3.75
	High	\$44.00	\$37.95	\$25.00	\$18.05	IND	\$8.00	\$5.00
Statewide	Low	\$18.00	\$10.97	\$12.00	\$7.00	\$1.00	\$0.25	\$0.25
	Avg.	\$35.11	\$23.20	\$18.84	\$12.20	\$3.00	\$3.60	\$1.89
	High	\$44.00	\$37.95	\$25.00	\$18.50	\$10.00	\$8.00	\$5.00

<sup>\*</sup> IND = Insufficient or No Data Reported.

Table 2: Mississippi 3<sup>rd</sup> quarter 2021 hardwood stumpage prices (\$/ton)\*\*.

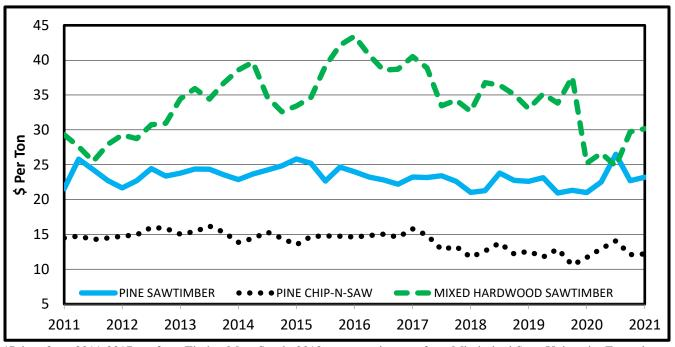
			Mixed		
		Oak	Hardwood	Hardwood	
Region		Sawtimber	Sawtimber	Pulpwood	Crossties
	Low	\$35.00	\$15.00	\$3.00	\$15.00
NW	Avg.	\$42.30	\$25.25	\$6.70	\$28.25
	High	\$50.00	\$40.00	\$10.00	\$40.00
	Low	IND	\$30.00	\$3.00	IND
NE	Avg.	IND	\$36.63	\$6.73	IND
	High	IND	\$48.00	\$12.00	IND
	Low	\$32.00	\$19.00	\$2.00	IND
SW	Avg.	\$38.86	\$31.05	\$4.99	IND
	High	\$45.00	\$40.00	\$8.00	IND
	Low	IND	\$22.85	\$3.42	IND
SE	Avg.	IND	\$28.21	\$8.99	IND
	High	IND	\$30.90	\$14.06	IND
	Low	\$32.00	\$15.00	\$2.00	\$15.00
Statewide	Avg.	\$41.32	\$30.17	\$6.55	\$28.60
	High	\$50.00	\$48.00	\$14.06	\$40.00

<sup>\*</sup>IND = Insufficient or No Data Reported.

<sup>\*\*</sup> Product classes are often subdivided into small, medium, and large categories. Prices vary according to size.

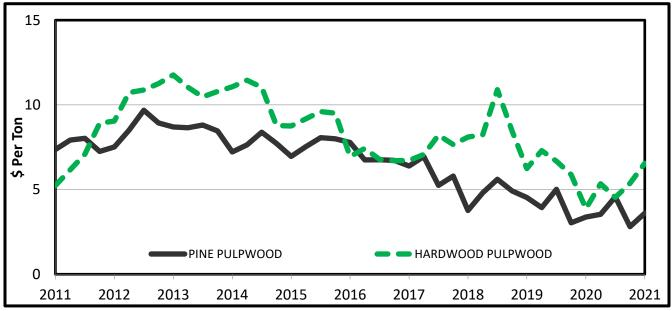
<sup>\*\*</sup> Product classes are often subdivided into small, medium, and large categories. Prices vary according to size.

Figure 1: Average Mississippi pine sawtimber, pine chip-n-saw, and mixed hardwood sawtimber stumpage prices (\$/ton) for 3<sup>rd</sup> quarter 2011 through 3<sup>rd</sup> quarter 2021.\*



<sup>\*</sup>Prices from 2011-2017 are from Timber Mart-South. 2018-current prices are from Mississippi State University Extension.

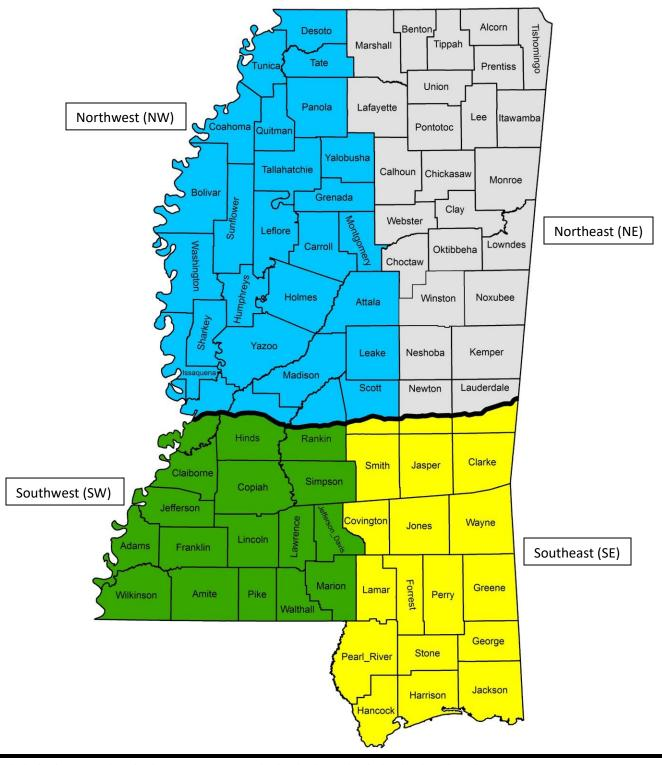
Figure 2: Average Mississippi pine and hardwood pulpwood stumpage prices (\$/ton) for  $3^{rd}$  quarter 2011 through  $3^{rd}$  quarter 2021.\*



<sup>\*</sup>Prices from 2011-2017 are from Timber Mart-South. 2018-current prices are from Mississippi State University Extension.

<sup>\*</sup>Timber-Mart South (TMS), Inc. has more detailed data available by subscription that contains values for other timber products not included in this report. TMS is compiled and produced at the Center for forest Business, Warnell School of Forest Resources, University of Georgia, under contract with the Frank W. Norris Foundation, a non-profit corporation serving the forest products industry. See http://WWW.TMARTSOUTH.COM/ for information on subscriptions.

## **Mississippi Timber Price Report Regions**



Mississippi State University is an equal opportunity institution. Discrimination in university employment, programs, or activities based on race, color, ethnicity, sex, pregnancy, religion, national origin, disability, age, sexual orientation, genetic information, status as a U.S. veteran, or any other status protected by applicable law is prohibited. For more information, please contact the Office of Compliance and Integrity, 56 Morgan Avenue, P.O. 6044, Mississippi State, MS 39762.